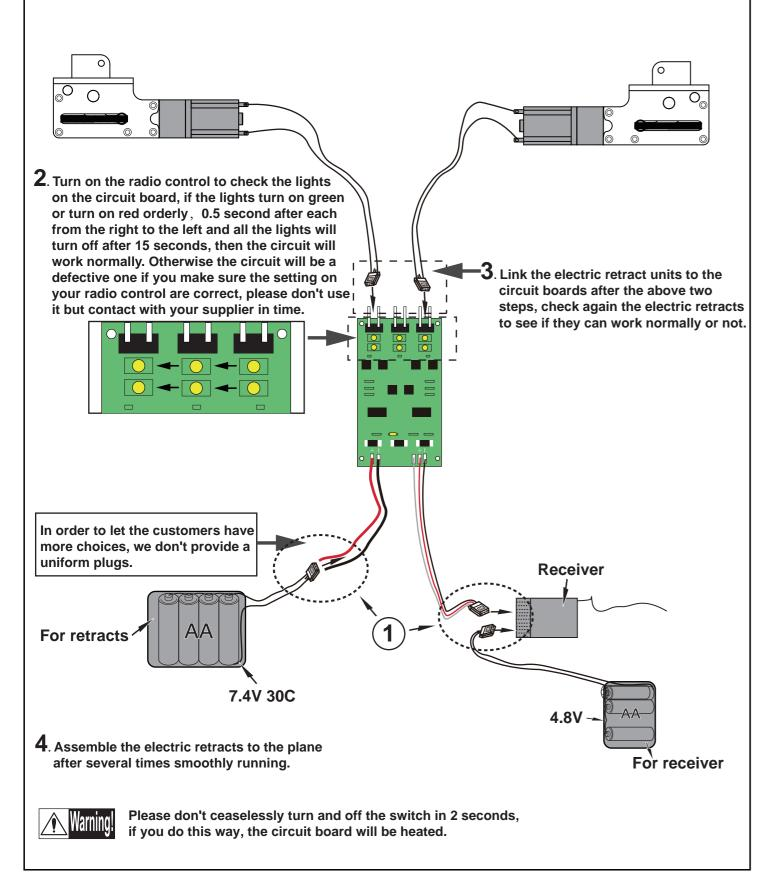
Electric retract system


Thank you very much for purchasing our TRCM optional electric retract set, all our products were passed strict QC before they shipped out to the customers. In order to avoid probably trouble happen, we still would like you to follow the steps below before you assemble our electric retracts to your plane.

1. Connecting the circuit board to the battery and receiver.



Before start, please carefully read the explanations!

Spitfire Mk.IX ARF



Speci cation: 2058mm/81in Wing Span: 1715mm/67.5in Length: Flying Weight: ~7.6kg 74.95 dm2 Wing area: 35cc-40cc Engine: R/C System: 2.4Ghz 6ch Servo: GP *7 ; EP * 6 Battery: LI-PO 5S*2 5000mAh 30C ESC: 120A High voltage Brushless ESC



(The people under 18 years old is forbidden from flying this model)

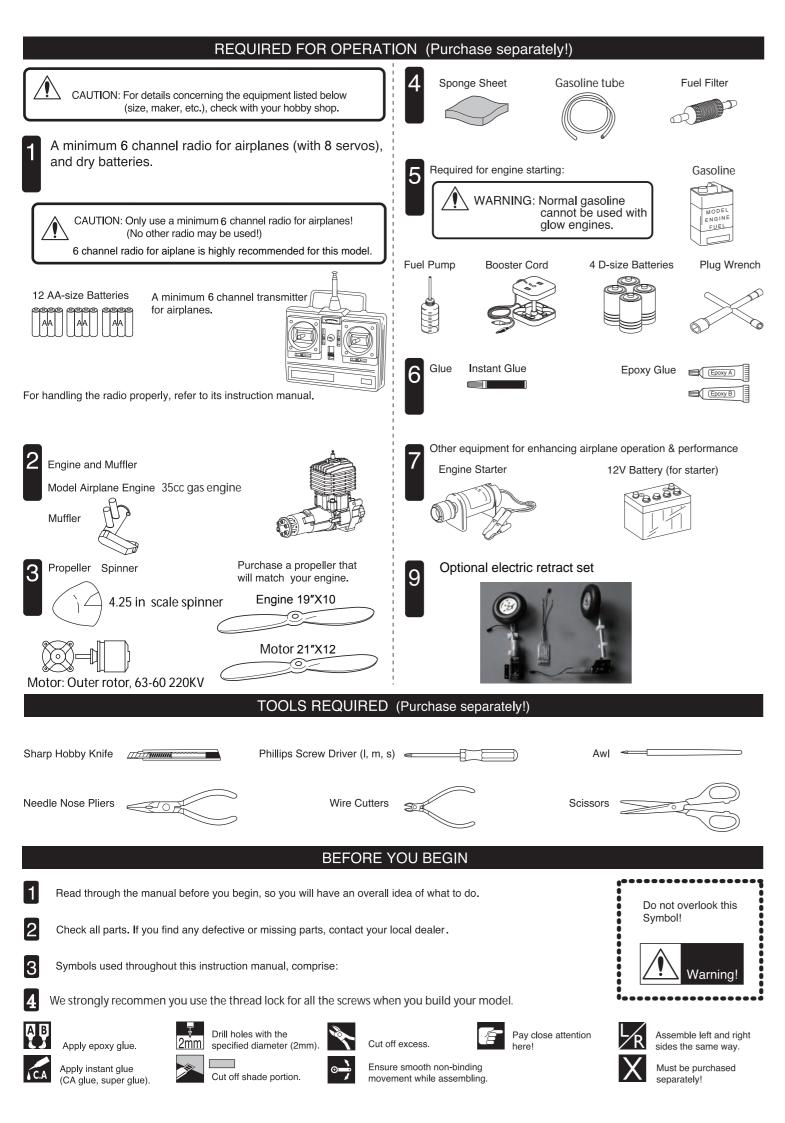
TopRCModel-USA.com

INSTRUCTION MANUAL

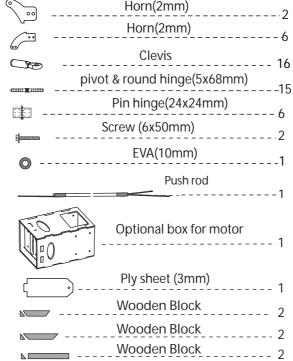
This R/C airplane is not a toy!

First-time builders should seek advice from people having building experience. If misused or abused, it can cause serious bodily injury and damage to property.

Fly only in open areas and preferably at a dedicated R/C flying site. We suggest having a qualified instructor carefully inspect your airplane before its first flight.Please carefully read and follow all instructions included with this airplane.vour radio control system and any other components purchased separately.



(]mmmm	TP Screw (2.3x8mm)	12
	TP Screw (2.3x12mm)	24
()	TP Screw (3x20mm)	8
(mmmm>	Screw (2.6x12mm)	5
	Screw (3x16mm)	- 16
	Screw (2x10mm)	
()mmn	Screw (3x5mm)	10
) ()	Screw (3x10mm)	5
	Screw (3x20mm)	3
	Screw (4x15mm)	1
	Washer(3x10mm)	'
#©	Locknut (2mm)	2
O		16
	Washer(2x5mm)	16
© 	Washer(3x6mm)	
· · · · · · · · · · · · · · · · · · ·	Copper joiner	
	Aluminum tube	6
(可日)	Linkage Stopper	0 2
	L bracket	2
° •		8
•	Push rod (2x115mm)	2
	Push rod (2x70mm)	2
	Plastic tube (2x650mm)	1
	Steel wire (0.5x3000mm)	4
<u></u>	Horn(2mm)	С
تن	Horn(2mm)	·Z



Accessories packing list

